

A M E R I C A N N A T U R A L S

Italian Design & Craftsmanship

MADE IN USA





A M E R I C A N N A T U R A L S

Discover the look and warmth of authentic hardwood planks aged to perfection in the American Naturals collection of glazed porcelain tiles produced with Dynamic HD imaging[™] exclusive from Mediterranea.

Tile artisans from Mediterranea hand-select the finest natural colors, shade variations and grain details found in a time-honored hardwood floor, and utilize Dynamic HD Imaging™ to flawlessly recreate this elegant, rustic appeal in a high-performance collection of glazed porcelain tiles. American Naturals offers the charm of a vintage hardwood floor without the cost and complications of maintenance in

DYNAMIC HD IMAGING®

HIGH DEFINITION INKJET PORCELAIN

a series of glazed porcelain that maximizes our technical advancements in digital inkjet printing.

Made in the USA with recycled content for sustainable design, American Naturals glazed porcelain tile comes in four different color styles and two contemporary sizes for efficient, timely supply in distribution programs, as well as for architects, interior designers, builders and private homeowners seeking LEED contributions with style. American Naturals brings the look and natural warmth of age-worn hardwood flooring in glazed porcelain tile sized in authentic, 8" x 48" and 6" x 24" planks.





A M E R I C A N N A T U R A L S

Italian Design & Craftsmanship

MADE IN USA

T U M B L E W E E D







RAW HIDE



B L A C K R O C K







TUMBLEWEED


















RAIN BARREL










B L A C K R O C K

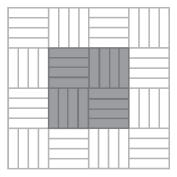


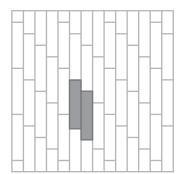




TECHNICAL SPECIFICATION TABLE			
PHYSICAL PROPERTIES		TEST	AVG.RESULTS
•	Visible Abrasion Resistance (PEI))	ASTM C1027	4
	Water Absorption	ASTM C373	0.04%
A	Chemical Resistance	ASTM C650	Class A
	Static C.O.F.	ASTM C1028	DRY 0.82 WET 0.60
	Dynamic C.O.F.	BOT 3000	0.64
	MOHS		7
<u> </u>	Breaking Strength	ASTM C648	350 lbf







These are a small sampling of pattern designs. For patterns, always lay out actual samples prior to installation to determine preferred grout joint width. Use same caliber of tile for optimal results.



www.mediterranea-usa.com











